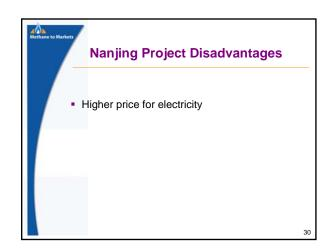




USEPA's LFG in China Workshops (2008)



28












USEPA's LFG in China Workshops (2008)







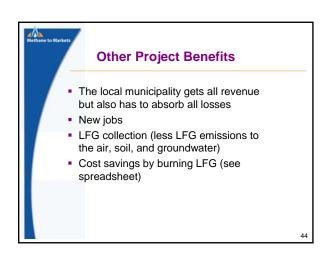




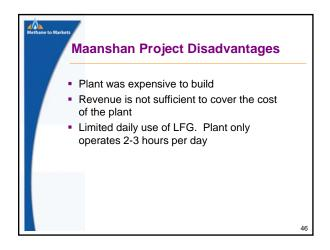








	ue c	of Gas Bi	urned	
<u> </u>				
ANNUAL REVEN	UE. M	AANSHAN ENE	RGY RECOVER	
	,			
Fee Calculation				
Number of Beds			1100	
Average Occupancy			30%	
Charge per day for medical waste disposal per bed				RMB
Annual income	uicai wat	ne disposal per bed	120450	
Exchange Rate RMB/	IC¢		120430	
Annual Income in US			\$14.689.02	
	<u> </u>		\$14,000.02	000
Alternate Fee Calcula	ation bas	sed on the Value o	f LFG Burned	
Landfill Gas Burned Pe	er Dav		1200	nM3/dav
Percent methane in LF			62%	
Methane Gas Value R	MB/CuM		2.7	RMB/Cu M
Value of LFG Burned F	er Year		733212	RMB/Yr
Value of LFG Burned Per Year			\$89,416,10	US\$/Yr
Estimaed LFG Available		nM3/day		
Operating hours per day	3	Hours		






USEPA's LFG in China Workshops (2008)

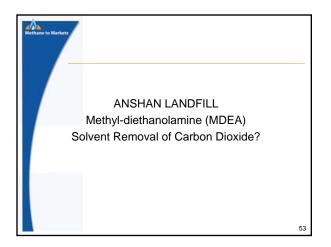








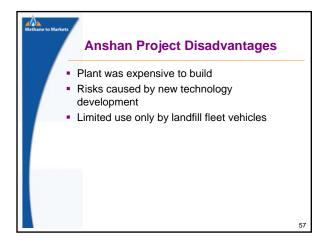


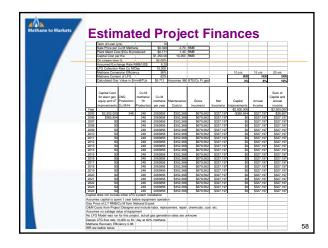















USEPA's LFG in China Workshops (2008)

